

THE STAR LOUNGE

CRAFTING A HOME THEATRE MASTERPIECE

SUMMARY


The client sought to transform their home's upper open living space into a themed cinema, aiming for it to serve as a focal point of their house.

PROJECT OVERVIEW


They enlisted the expertise of Mr. AV, who worked closely alongside them, meticulously coordinating the entire construction process. Their shared objective was to craft a cinematic experience that would captivate both the homeowners and their guests. They focused on achieving exceptional sound and picture quality while minimising disturbance to other residents in the home.

DESIGN AND IMPLEMENTATION

The transformation journey commenced with attention to detail from the staircase, featuring custom iron railing, feature carpets, and a crystal chandelier. Upon entering the foyer, themed prints adorned the walls, complemented by ceiling-mounted spotlights and an RTI RK1+ wall controller for seamless operation. As guests stepped into the main theatre room, they were greeted by a minibar, elevated cinema seating, and discreetly integrated acoustic treatments. The atmosphere was elevated by a star-studded ceiling and RGBW LED channel lighting, drawing inspiration from the iconic lasers in Star Wars.







AV INTEGRATION

All AV equipment was concealed behind curtains in a dedicated rack, ensuring a clean aesthetic. The 5.1.4 Dolby Atmos system delivered immersive audio, complemented by a fixed frame projector screen and a projector for stunning visuals.

THE STAR LOUNGE



CONTROL SYSTEM

The system was centralised around an RTI XP3 processor, controlled via an iPad with a fully custom user interface designed by Mr. AV. This provided intuitive interaction with all AV equipment, lighting channels, and artwork spotlights.

ROOM BUILD

The room underwent extensive modifications, including the installation of a curved wall, floor riser, and projector bulkhead. Custom fabric features, a star ceiling, and RGBW LED channels were incorporated to enhance the cinematic atmosphere. Acoustic isolation and treatments were also applied to optimise sound quality.

RTI EQUIPMENT USED

RTI XP3 processor
Unlimited RTiPanel license
ZW-9 Z-Wave Interface Module
RK1+ 4-button keypad
Pro24.z handheld remote
Various other AV equipment was chosen by the customer.

RTiPanel UI: 100% custom UI design by Mr. AV (no template)





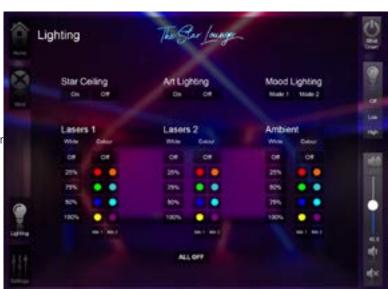
THE STAR LOUNGE





ROOM BUILD

- Removed stairwell railing and installed curved wall and 2 flat walls + door to enclose room
- Floor riser
- Projector bulkhead
- Custom fabric front feature wall
- Custom fabricated star ceiling
- 2 channels of RGBW LEDs in deep alimiunium extrusion for "laser" effect
- 1 channel of RGBW LEDs for ambient glow
- Posters with spotlights
- Velvet curtains on 2 sides, concealing AV equipment
- Acoustic isolation and treatments acoustic baffles
- Feature carpet, wallpapers, stairwell railing





THE STAR LOUNGE



OUTCOME

The collaborative effort between Mr. AV and the client resulted in a breathtaking cinematic space that surpassed expectations. The themed cinema not only fulfilled the client's expectations for outstanding sound and picture quality but also emerged as a remarkable highlight of their residence, enchanting both residents and visitors.

WATCH THE COMPLETED PROJECT VIDEO HERE

Project Design & Installation completed by: Mr. AV www.mrav.com.au sales@mrav.com.au 130000MRAV (1300006728) Amber Technology: www.ambertech.com.au







